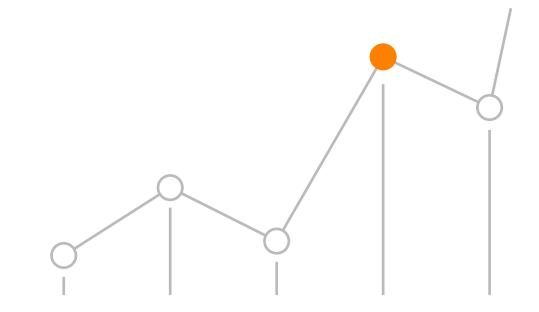
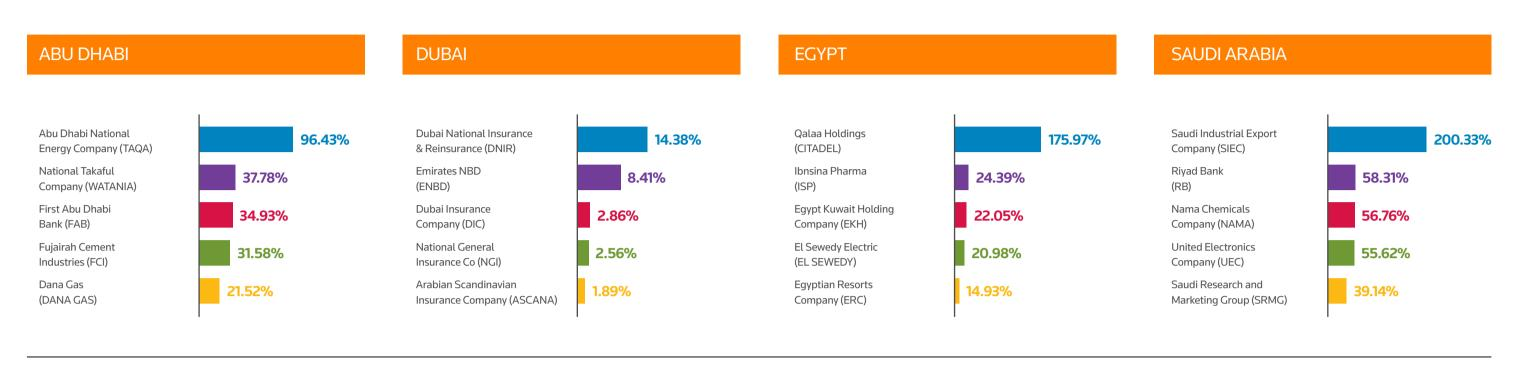
MENA EQUITIES:

2018 performance




Top performing stocks in 2018

The 5 stocks that have seen the biggest gains in terms of price change throughout the year



Worst performing stocks in 2018

The 5 stocks that have seen the biggest losses in terms of price change throughout the year



Most active companies by turnover in 2018

The 5 stocks that have grabbed the most trading activity throughout the year



Change in market capitalisation in 2018

The percentage change in market capitalisation, comparing the beginning of the year market capitalisation to the end of the year market capitalisation

ABU DHABI	DUBAI	EGYPT	SAUDI ARABIA
Market cap end (\$bn) Market cap beg (\$bn) Change (%)	Market cap end (\$bn)	Market cap end (\$bn)	Market cap end (\$bn) Market cap beg (\$bn) Change (%)
134.24 131.23 +2.3%	70.16	25.96 22.81 +13.83%	495.60 448.53 +10.50%

